

BSE: 533121 | NSE: THINKSOFT | Bloomberg: TGSL:IN | Reuters: THIN.BO

Thinksoft Global Services Ltd.

Earnings Presentation

Q1 FY 2014

EXPERTISE



Collaborating with the global financial sector to foster defect free, business ready systems

Safe Harbor



This presentation has been prepared by ThinkSoft Global solely to provide information about the Company.

No representation or warranty, express or implied is made as to, and no reliance should be placed on, the fairness, accuracy, completeness or correctness of such information or opinions contained herein. None of the Company nor any of its respective affiliates, advisers or representatives, shall have any liability whatsoever (in negligence or otherwise) for any loss howsoever arising from any use of this presentation or its contents or otherwise arising in connection with this presentation.

The information contained in this presentation is only current as of its date. The Company may alter, modify or otherwise change in any manner the content of this presentation, without obligation to notify any person of such revision or changes. Certain statements made in this presentation may not be based on historical information or facts and may be "forward-looking statements", including those relating to the Company's general business plans and strategy, its future financial condition and growth prospects, and future developments in its industry and its competitive and regulatory environment. Actual results may differ materially from these forward-looking statements due to a number of factors, including future changes or developments in the Company's business, its competitive environment, information technology and political, economic, legal and social conditions in India.

Please note that this presentation is based on the publicly available information on Thinksoft Global including but not limited to Company's website and Annual Reports.

This communication is for general information purposes only, without regard to specific objectives, financial situations and needs of any particular person. Please note that investments in securities are subject to risks including loss of principal amount.

This presentation does not constitute an offer or invitation to purchase or subscribe for any shares in the Company and neither any part of it shall form the basis of or be relied upon in connection with any contract or commitment whatsoever.

Particulars



- Performance Review
- Consolidated Financial Summary
- Operating Metrics
- Consolidated Quarterly P & L

Performance Review



Consolidated Q-o-Q Review

- Operating revenue was Rs 43.0 crore during the quarter under review as compared to Rs 37.4 crore during the sequential previous quarter reflecting an increase of 15% in rupee terms and in USD by 7% to \$ 7.46 Mn.
- Total income was Rs 49.0 crore during the quarter under review as compared to Rs 37.7 crore during the sequential previous quarter, an increase of 30% and in USD by 22% to \$8.53 Mn.
- The Company reported EBITDA of Rs 10.4 crore as compared to Rs 4.8 crore during the sequential previous quarter.
- EBITDA Margin stood at 24.0% for Q1FY14 as against 12.9% in Q4FY13; up 1112bps.
- Net profit stood at Rs 10.3 crore during the quarter under review as compared to Rs 2.2 crore during the sequential previous quarter, an increase of 366%.
- Basic EPS stood at Rs 10.12, increase of 364% on sequential basis.





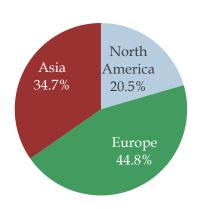
Particulars	Metrics	30-Jun-13 Q1 FY14	31-Mar-13 Q4 FY13	QoQ Growth	30-Jun-12 Q1 FY13	YoY Growth
Revenue	Total Revenue (INR M)	489.8	376.9	30%	450.7	9%
	Net Revenue (INR M)	430.4	374.3	15%	412.1	4%
Profit	EBITDA (INR M)	103.5	48.4	114%	77.1	34%
	PBT (INR M)	143.3	27.8	416%	106.0	35%
	PAT (INR M)	102.5	22.0	366%	74.4	38%
Margin	EBITDA 24.0%		12.9%		18.7%	
	PBT	29.2%	7.4%		23.5%	
	PAT	20.9%	5.8%		16.5%	
EPS	Basic (Rs.)	10.1	2.2	364%	7.4	37%
	Diluted (Rs.)	10.0	2.2	365%	7.4	36%
ShareHolding	Promoters (%)	53.8%	53.8%		54.1%	
	Public (%)	46.2%	46.2%		45.9%	

Operating Metrics

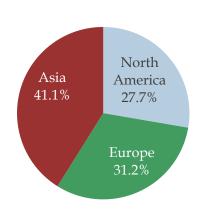


Revenue by Region

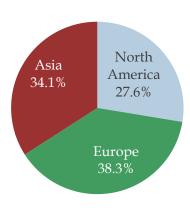
Q1 FY14



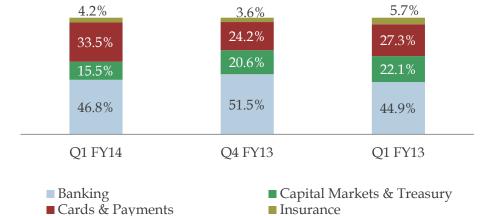
Q4 FY13



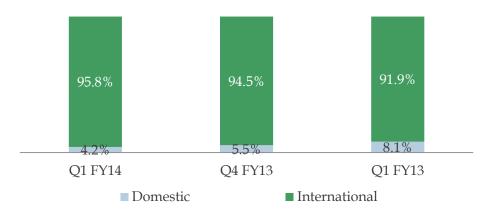
Q1 FY13



Revenue by Practice

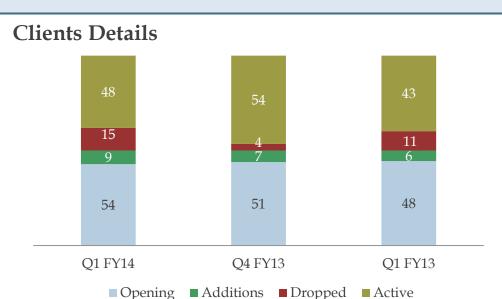


Revenue Distribution



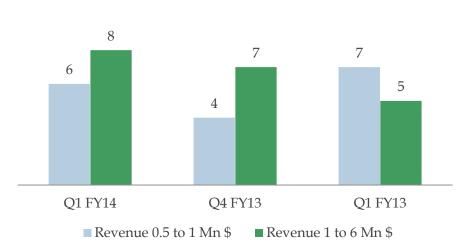
Operating Metrics



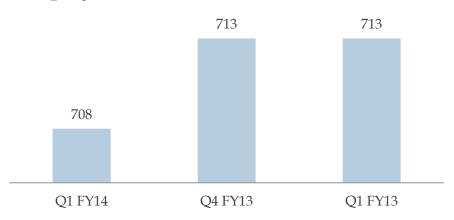




Customer Profile (12m Rolling)



Employee Details







Sr No.	Consolidated Unaudited Financial Statements for the Quarter ended (All figures in INR Million except EPS)	30-Jun-13 Q1 FY14	31-Mar-13 Q4 FY13	QoQ Growth	30-Jun-12 Q1 FY13	YoY Growth
Net Sales / Income from Operation						
1	I Income		374.3	15%	412.1	4%
2	2 Expenditure					
(a)	Employee Cost	245.2	222.8	10%	252.7	-3%
(b)	Depreciation	14.4	17.7	-19%	9.3	55%
(c)	Other Expenditure	81.7	103.1	-21%	82.3	-1%
(d)	Total Expenditure	341.3	343.6	-1%	344.3	-1%
	Profit from Operations before Other Income, Interest &					
3	Exceptional Items (1-2)	89.1	30.7	191%	67.8	31%
4	Other Income	59.4	2.6	2185%	38.6	54%
5	Profit before Interest and Exceptional Items (3+4)	148.5	33.3	346%	106.4	40%
6	Interest	5.2	5.5		0.4	
7	Profit after Interest but before Exceptional Items (5-6)	143.3	27.8	416%	106.0	35%
8	Exceptional Items	-	-		-	
9	Profit(+)/Loss (-) from Ordinary Activities before Tax (7+8)	143.3	27.8	416%	106.0	35%
10	Tax Expenses	40.8	5.8	603%	31.6	29%
11	Net Profit(+)/Loss (-) from Ordinary Activities after Tax (9-10)	102.5	22.0	366%	74.4	38%
12	Extraordinary Items (net of tax expense Rs.)		-		-	
13	Net Profit(+)/ Loss (-) for the Period (11-12)	102.5	22.0	366%	74.4	38%
14	Paid-up Equity Share Capital of Rs10/- each	101.3	101.2		100.5	
15	Reserves Excluding Revaluation Reserve	-	-		-	
16	Earnings Per Share (EPS) in Rs.					
(a)	Basic and diluted EPS before Extraordinary items (not annualized)	10.12	2.18	364%	7.40	37%
(b)	Basic and diluted EPS after Extraordinary items (not annualized)	9.99	2.15	365%	7.37	36%



For more information, please contact:

Vaidyanathan N
Thinksoft Global Services
vaidyanathan.n@thinksoftglobal.com

Yash Gadodia Christensen IR ygadodia@christensenir.com

India Chennai Registered Office/ Mailing address

Thinksoft Global Services Limited 6A, sixth floor, Prince Infocity II, No. 283/3 & 283/4, Rajiv Gandhi Salai (OMR), Kandanchavadi, Chennai - 600 096.

Tel: +91 44 4392 3200 Fax: +91 44 4392 3258

© Thinksoft Global Services, All Rights reserved